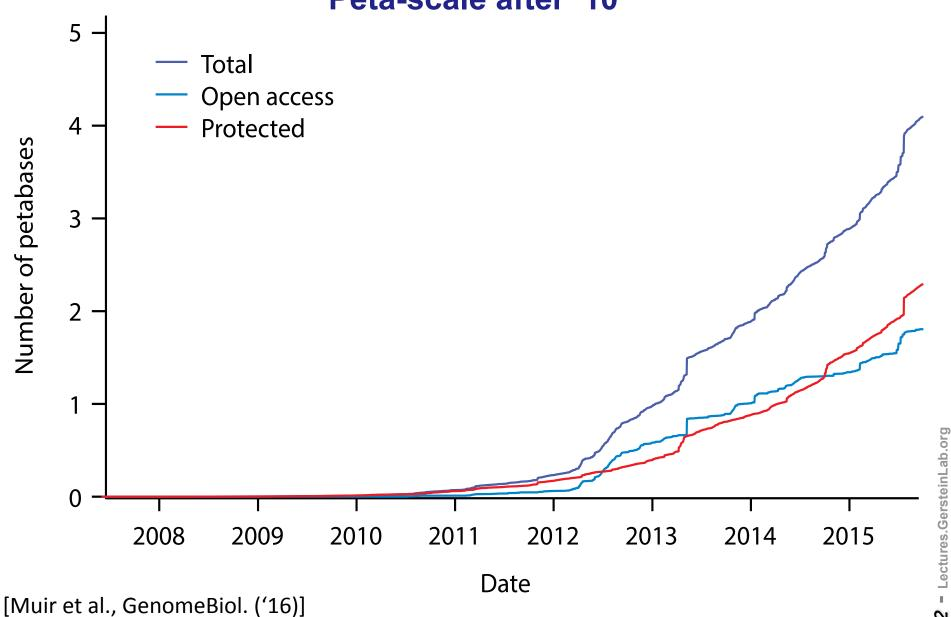
Analyzing Personal Genomes: Prioritizing High-impact Rare & Somatic Variants

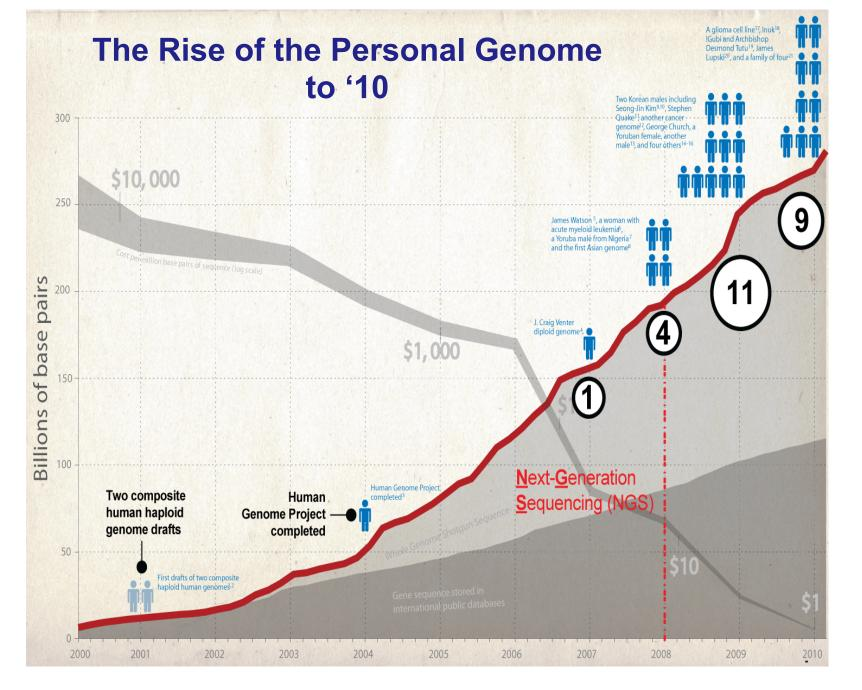


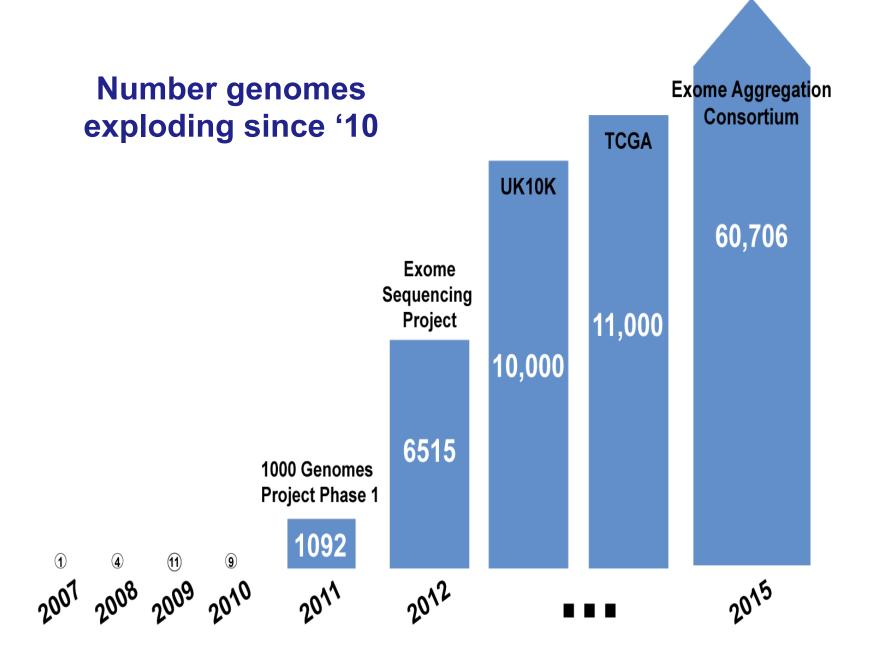
Mark Gerstein, Yale

Slides freely downloadable from Lectures.GersteinLab.org & "tweetable" (via @markgerstein). See last slide for more info.

Increase in number of bases in SRA, Peta-scale after '10

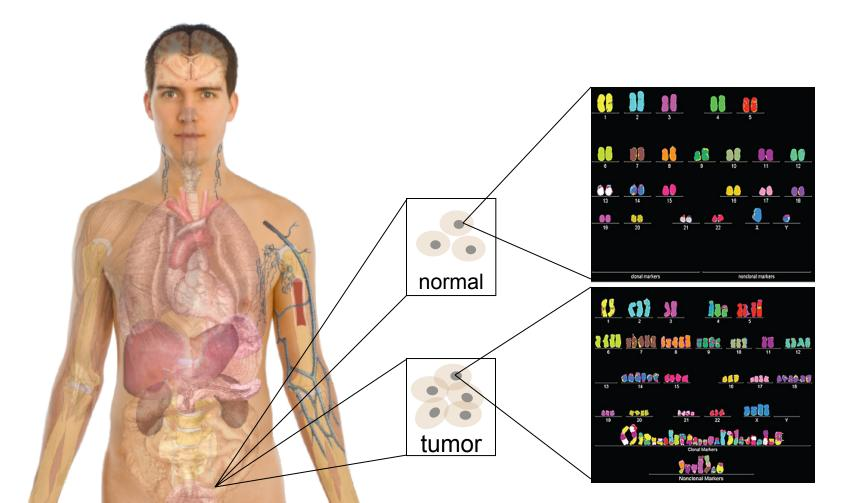






Personal Genomics as a Gateway into Biology

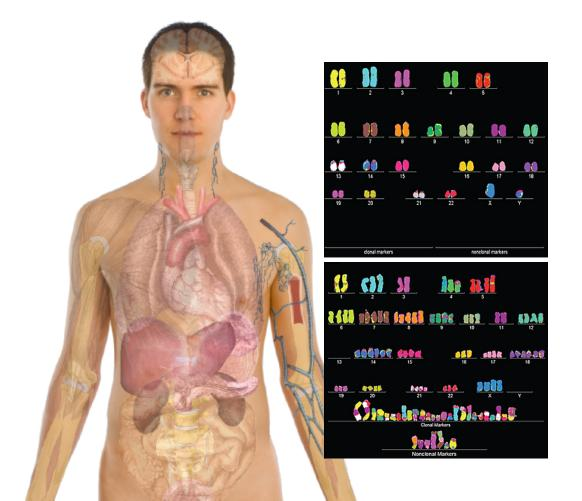
Personal genomes soon will become a commonplace part of medical research & eventually treatment (esp. for cancer). They will provide a primary connection for biological science to the general public.



- Lectures Gerstein ah or

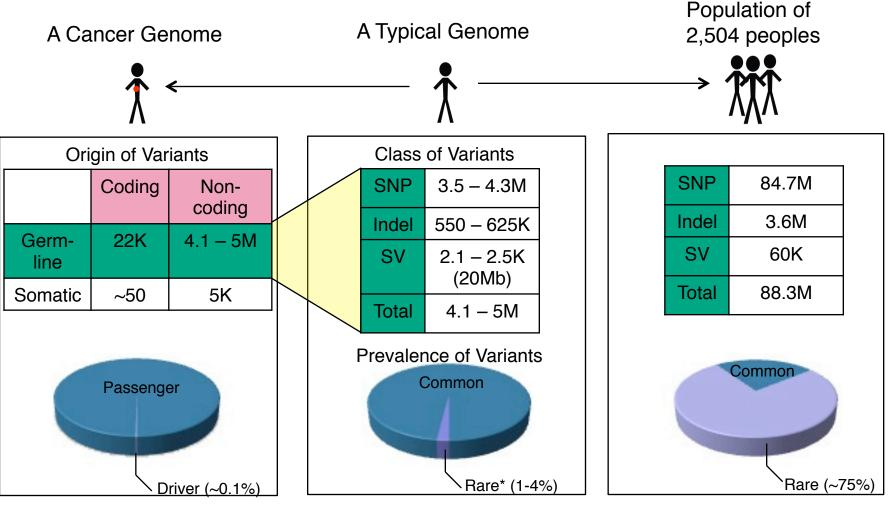
Personal Genomics as a Gateway into Biology

Personal genomes soon will become a commonplace part of medical research & eventually treatment (esp. for cancer). They will provide a primary connection for biological science to the general public.



Giralettaneal Harris

Human Genetic Variation



^{*} Variants with allele frequency < 0.5% are considered as rare variants in 1000 genomes project.

Lectures.GersteinLab.org

Finding Key Variants

Germline



Common variants

- Can be associated with phenotype (ie disease) via a Genome-wide Association Study (GWAS), which tests whether the frequency of alleles differs between cases & controls.
- Usually their functional effect is weaker.
- Many are non-coding
- Issue of LD in identifying the actual causal variant.

Rare variants

- Associations are usually underpowered due to low frequencies.
- They often have larger functional impact
- Can be collapsed in the same element to gain statistical power (burden tests).
- In some cases, causal variants can be identified through tracing inheritance of Mendelian subtypes of diseases in large families.

) = Lectures.GersteinLab.org

Finding Key Variants

Somatic



Overall

- Often these can be conceptualized as very rare variants
- A challenge to identify somatic mutations contributing to cancer is to find driver mutations & distinguish them from passengers.

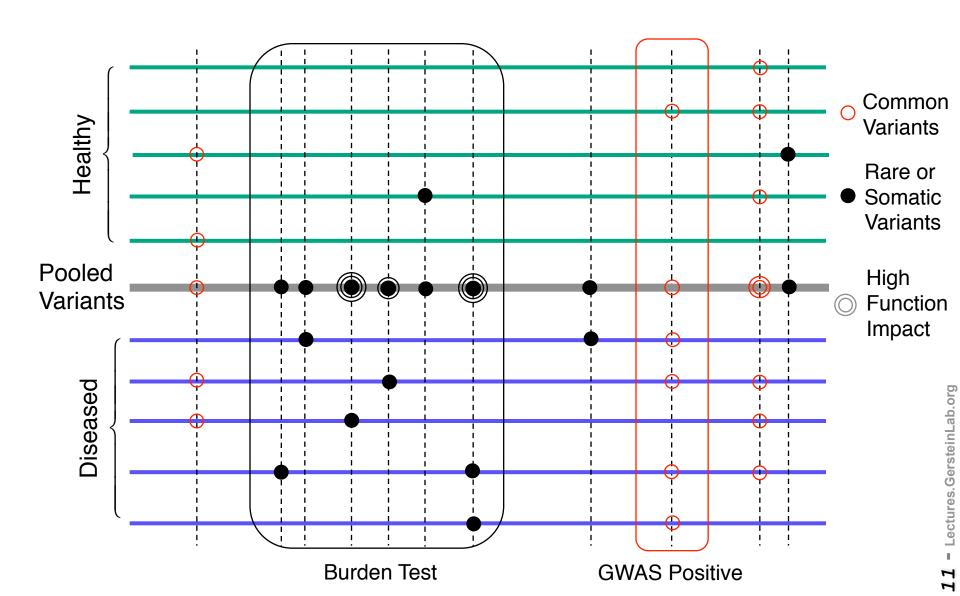
Drivers

- Driver mutation is a mutation that directly or indirectly confers a selective growth advantage to the cell in which it occurs.
- A typical tumor contains 2-8 drivers; the remaining mutations are passengers.

Passengers

 Conceptually, a passenger mutation has no direct or indirect effect on the selective growth advantage of the cell in which it occurred.

Association of Variants with Diseases



Analyzing Personal Genomes: Prioritizing High-impact Rare & Somatic Variants

- Introduction: the landscape of variants in personal genomes
- Characterizing Rare Variants in Coding Regions
 - Identifying with STRESS cryptic allosteric sites
 - · On surface & in interior bottlenecks
- Non-coding Variants #1
 - Annotating non-coding regions on <u>different scales</u> with MUSIC
 - Prioritizing rare variants with "sensitive sites" (human-conserved)
 - Prioritizing in terms of <u>network</u> connectivity (eg hubs)

- Non-coding Variants #2
 - Prioritizing using AlleleDB in terms of <u>allelic elements</u>
 - Having observed difference in molecular activity in many contexts
- Putting it together in workflows
 - Integrating evidence on noncoding variants with FunSeq
 - Systematically weighting all the features
 - suggesting non-coding drivers
 - Prioritzing rare germline variants
 - Using Larva to do <u>burden testing</u> on non-coding annotation
 - Need to correct for over-dispersion in bionomial
 - Parameterized according to replication timing

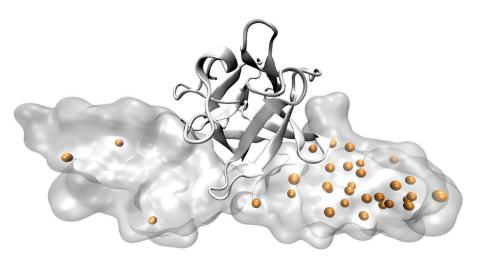
Analyzing Personal Genomes: Prioritizing High-impact Rare & Somatic Variants

- Introduction: the landscape of variants in personal genomes
- Characterizing Rare Variants in Coding Regions
 - Identifying with STRESS cryptic allosteric sites
 - · On surface & in interior bottlenecks
- Non-coding Variants #1
 - Annotating non-coding regions on <u>different scales</u> with MUSIC
 - Prioritizing rare variants with "<u>sensitive sites</u>" (human-conserved)
 - Prioritizing in terms of <u>network</u>
 connectivity (eg hubs)

- Non-coding Variants #2
 - Prioritizing using AlleleDB in terms of allelic elements
 - Having observed difference in molecular activity in many contexts
- Putting it together in workflows
 - Integrating evidence on noncoding variants with FunSeq
 - Systematically weighting all the features
 - suggesting non-coding drivers
 - Prioritzing rare germline variants
 - Using Larva to do <u>burden testing</u> on non-coding annotation
 - Need to correct for over-dispersion in bionomial
 - Parameterized according to replication timing

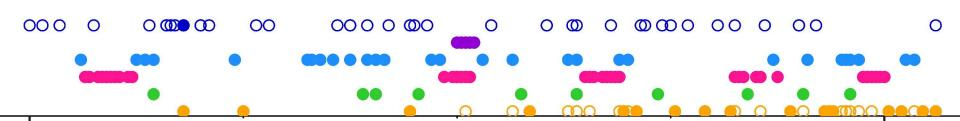
Unlike common SNVs, the statistical power with which we can evaluate rare SNVs in case-control studies is severely limited

Protein structures may provide the needed alternative for evaluating rare SNVs, many of which may be disease-associated



Fibroblast growth factor receptor 2 (pdb: 1IIL)

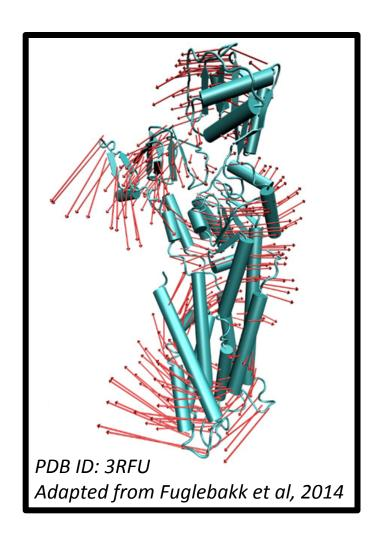
- ○ 1000G & ExAC SNVs (common | rare)
 - Hinge residues
 - Buried residues
 - Protein-protein interaction site
 - Post-translational modifications
 - HGMD site (w/o annotation overlap)
 - HGMD site (w/annotation overlap)

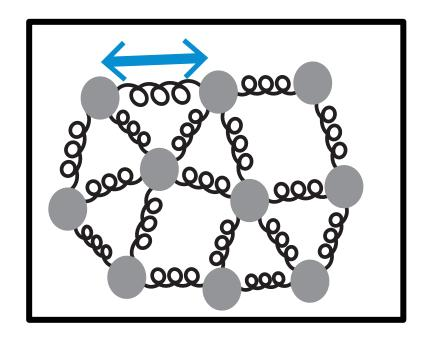


residue 150 residue 350

Models of Protein Conformational Change

Motion Vectors from Normal Modes (ANMs)





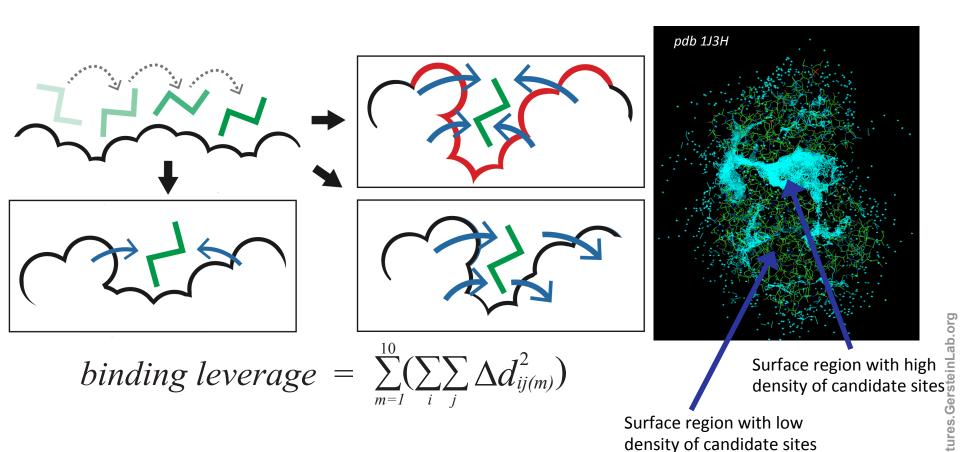
Characterizing uncharacterized variants

<= Finding Allosteric sites

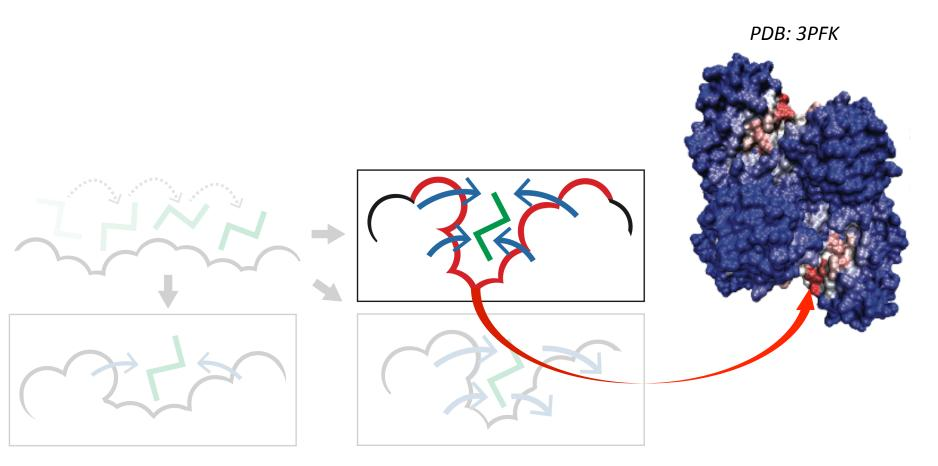
<= Modeling motion

Predicting Allosterically-Important Residues at the Surface

- 1. MC simulations generate a large number of candidate sites
- 2. Score each candidate site by the degree to which it perturbs large-scale motions
- 3. Prioritize & threshold the list to identify the set of high confidence-sites

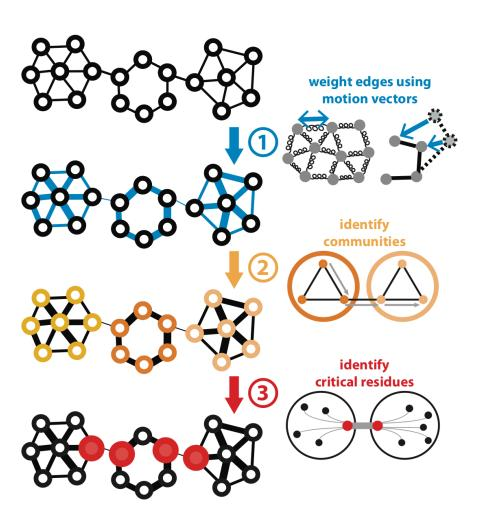


Predicting Allosterically-Important Residues at the Surface

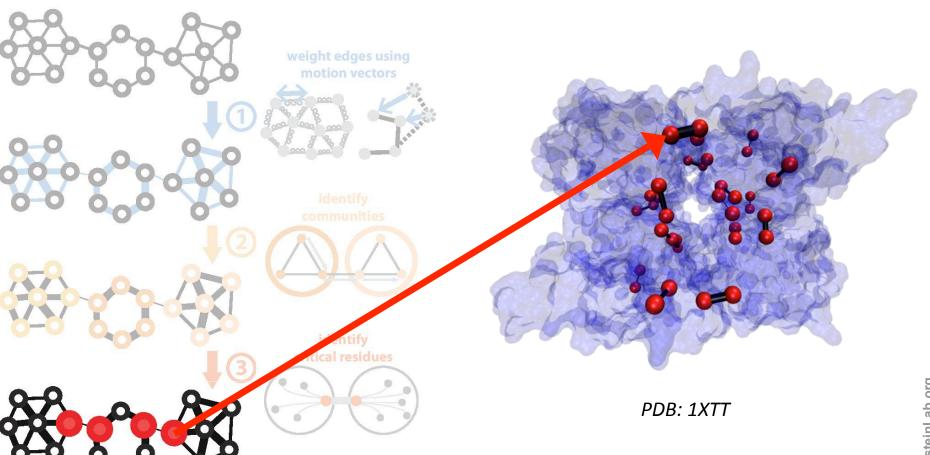


18 - Lectures.GersteinLab.or

Predicting Allosterically-Important Residues within the Interior

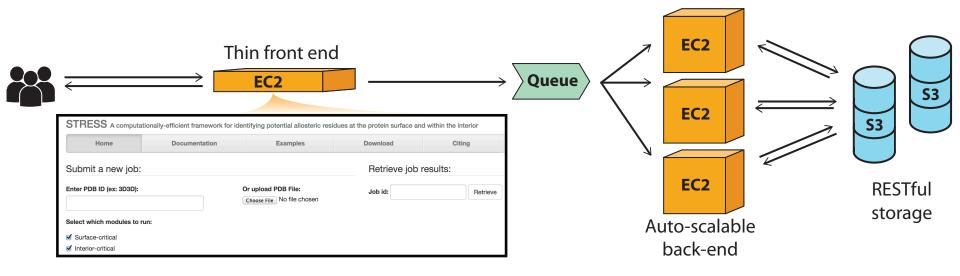


Predicting Allosterically-Important Residues within the Interior



) = Lectures.GersteinLab.org

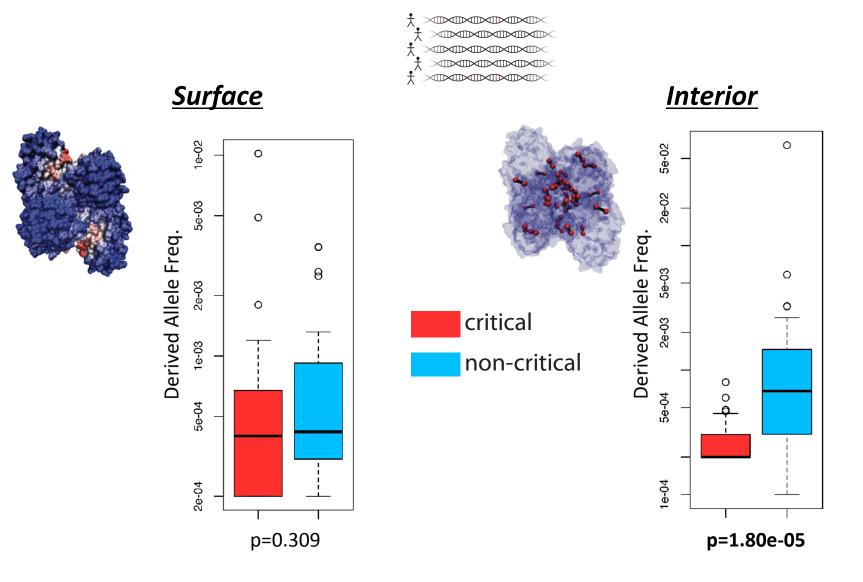
STRESS Server Architecture: Highlights stress.molmovdb.org



- A light front-end server handles incoming requests, and powerful back-end servers perform calculations.
- Auto Scaling adjusts the number of back-end servers as needed.
- A typical structure takes ~30 minutes on a E5-2660 v3 (2.60GHz) core.
- Input & output (i.e., predicted allosteric residues) are stored in S3 buckets.

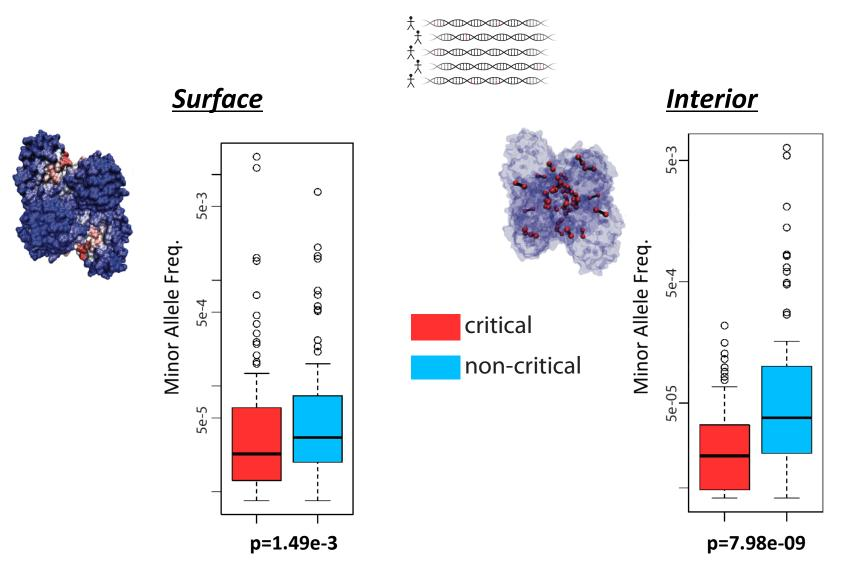
Lectures.GersteinLab.org

Intra-species conservation of predicted allosteric residues 1000 Genomes




Lectures.GersteinLab.org

Intra-species conservation of predicted allosteric residues ExAC




Unlike common SNVs, the statistical power with which we can evaluate rare SNVs in case-control studies is severely limited

Protein structures may provide the needed alternative for evaluating rare SNVs, many of which may be disease-associated



Fibroblast growth factor receptor 2 (pdb: 1IIL)

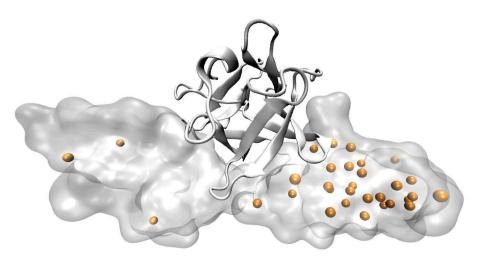
- ○ 1000G & ExAC SNVs (common | rare)
 - Hinge residues
 - Buried residues
 - Protein-protein interaction site
 - Post-translational modifications
 - HGMD site (w/o annotation overlap)
 - HGMD site (w/annotation overlap)



residue 150 residue 350

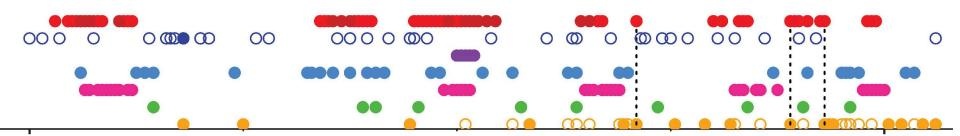
Protein structures may provide the needed alternative for evaluating rare SNVs, many of which may be disease-associated

Rationalizing disease variants in the context of allosteric behavior with allostery as an added annotation



Fibroblast growth factor receptor 2 (pdb: 1IIL)

- Predicted allosteric (surface | interior)
- ○ 1000G & ExAC SNVs (common | rare)
 - Hinge residues
 - Buried residues
 - Protein-protein interaction site
 - Post-translational modifications
 - HGMD site (w/o annotation overlap)
 - HGMD site (w/annotation overlap)



residue 150 residue 350

Analyzing Personal Genomes: Prioritizing High-impact Rare & Somatic Variants

- Introduction: the landscape of variants in personal genomes
- Characterizing Rare Variants in Coding Regions
 - Identifying with STRESS cryptic allosteric sites
 - · On surface & in interior bottlenecks
- Non-coding Variants #1
 - Annotating non-coding regions on <u>different scales</u> with MUSIC
 - Prioritizing rare variants with "<u>sensitive sites</u>" (human-conserved)
 - Prioritizing in terms of <u>network</u>
 connectivity (eg hubs)

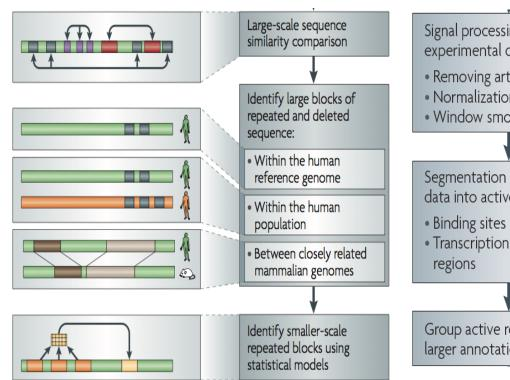
- Non-coding Variants #2
 - Prioritizing using AlleleDB in terms of allelic elements
 - Having observed difference in molecular activity in many contexts
- Putting it together in workflows
 - Integrating evidence on noncoding variants with FunSeq
 - Systematically weighting all the features
 - suggesting non-coding drivers
 - Prioritzing rare germline variants
 - Using Larva to do <u>burden testing</u> on non-coding annotation
 - Need to correct for over-dispersion in bionomial
 - Parameterized according to replication timing

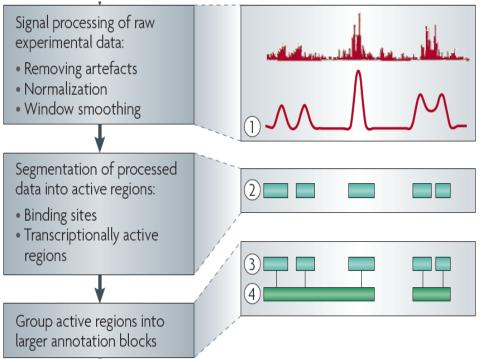
Non-coding Annotations: Overview

Sequence features, incl. **Conservation**

Functional Genomics

Chip-seq (Epigenome & seq. specific TF) and ncRNA & un-annotated transcription

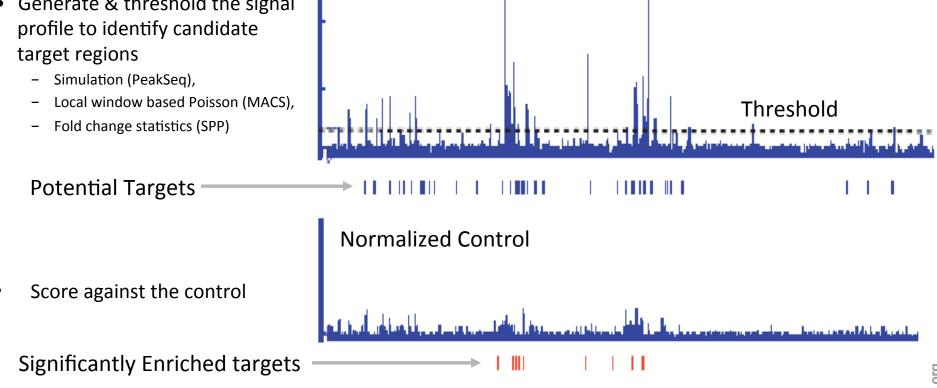




[Alexander et al., Nat. Rev. Genet. ('10)]

Summarizing the Signal: "Traditional" ChipSeq Peak Calling

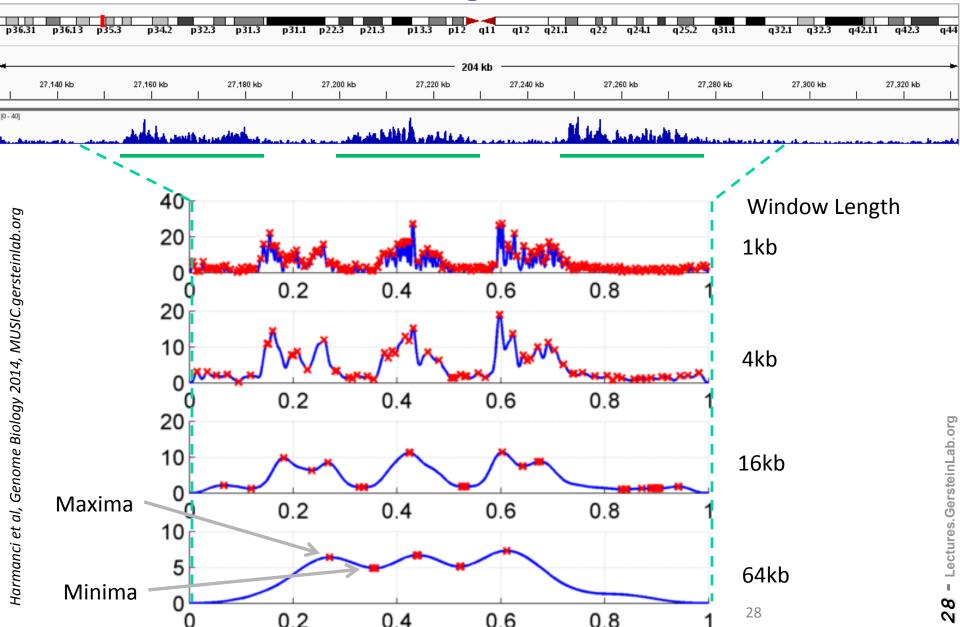
 Generate & threshold the signal profile to identify candidate target regions



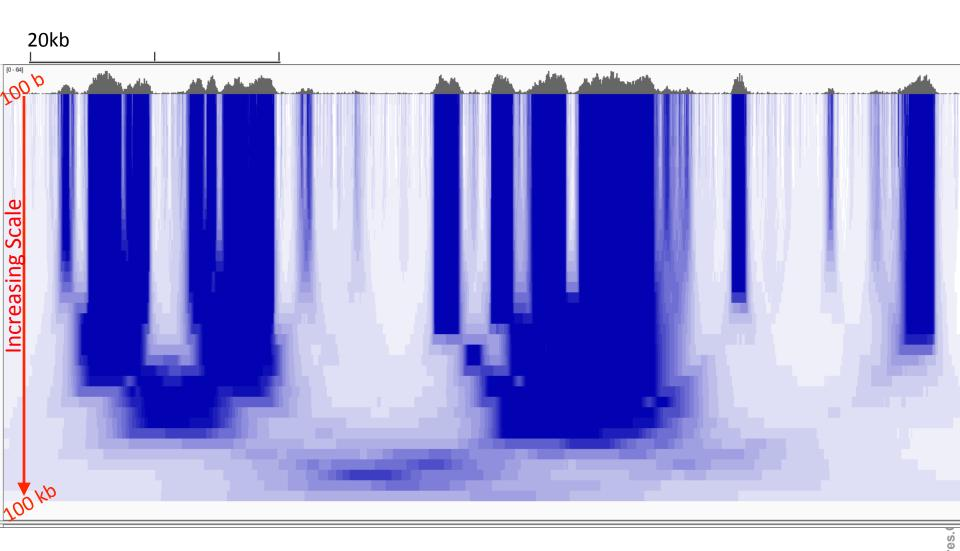
Now an update: "PeakSeq 2" => MUSIC

ChIP

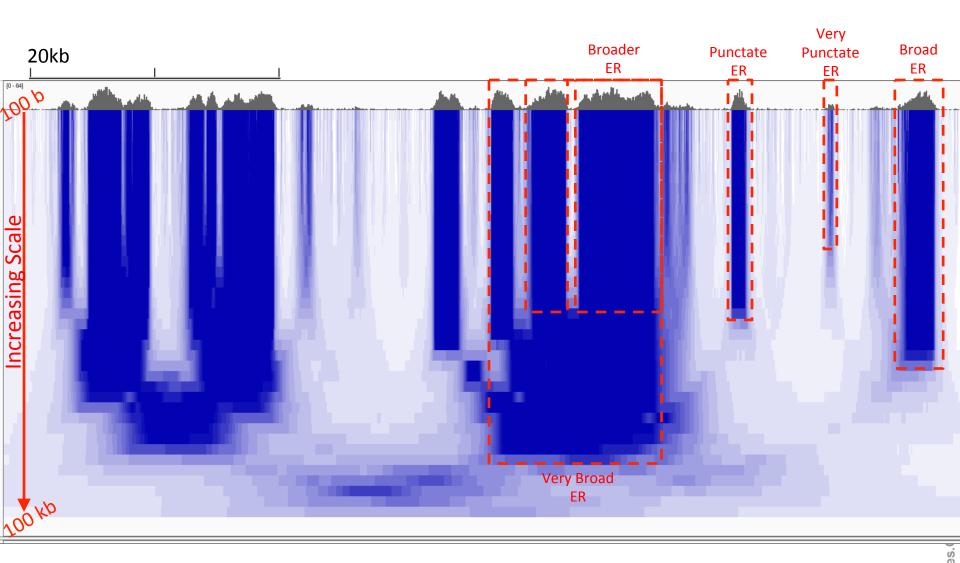
Multiscale Analysis, Minima/Maxima based Coarse Segmentation



Multiscale Decomposition



Multiscale Decomposition



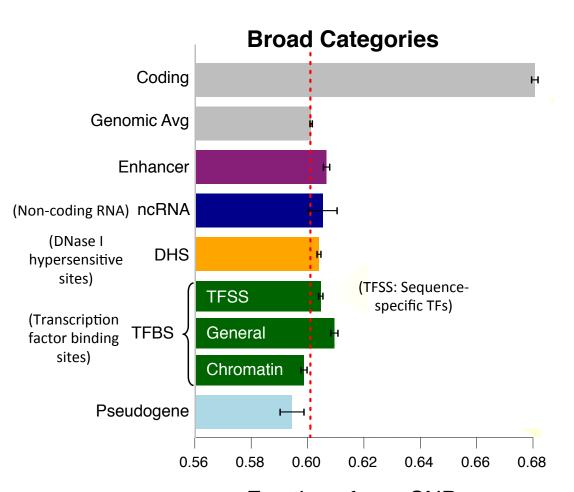
Analyzing Personal Genomes: Prioritizing High-impact Rare & Somatic Variants

- Introduction: the landscape of variants in personal genomes
- Characterizing Rare Variants in Coding Regions
 - Identifying with STRESS cryptic allosteric sites
 - · On surface & in interior bottlenecks
- Non-coding Variants #1
 - Annotating non-coding regions on <u>different scales</u> with MUSIC
 - Prioritizing rare variants with "<u>sensitive sites</u>" (human-conserved)
 - Prioritizing in terms of <u>network</u>
 connectivity (eg hubs)

- Non-coding Variants #2
 - Prioritizing using AlleleDB in terms of allelic elements
 - Having observed difference in molecular activity in many contexts
- Putting it together in workflows
 - Integrating evidence on noncoding variants with FunSeq
 - Systematically weighting all the features
 - · suggesting non-coding drivers
 - Prioritzing rare germline variants
 - Using Larva to do <u>burden testing</u> on non-coding annotation
 - Need to correct for over-dispersion in bionomial
 - Parameterized according to replication timing

Finding "Conserved" Sites in the Human Population:

Negative selection in non-coding elements based on Production ENCODE & 1000G Phase 1



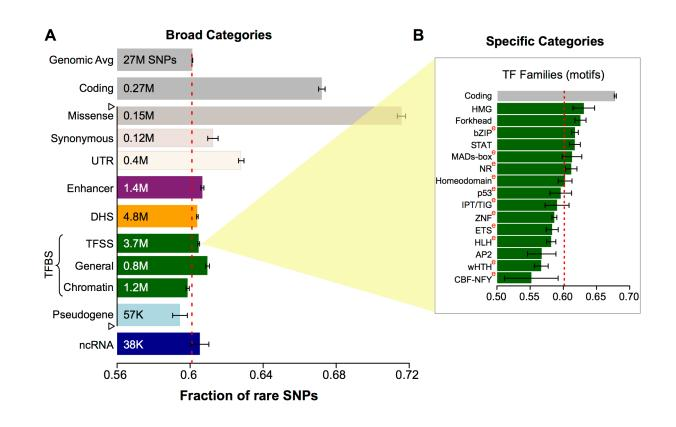
- Broad categories of regulatory regions under negative selection
 - Related to:

ENCODE, *Nature*, 2012 Ward & Kellis, *Science*, 2012 Mu et al, *NAR*, 2011

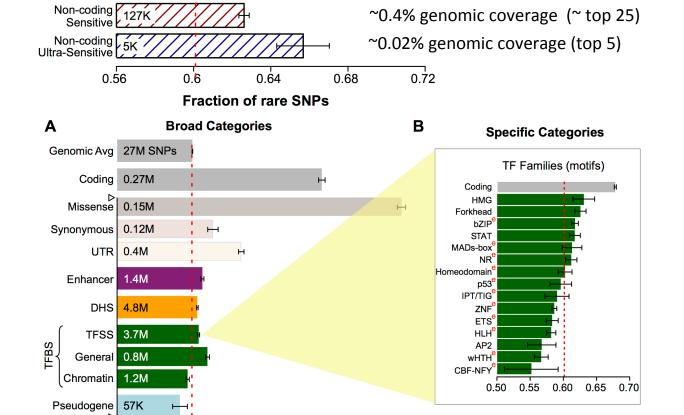
Fraction of rare SNPs

Depletion of Common Variants
in the Human Population

Differential selective constraints among specific subcategories



Sub-categorization possible because of better statistics from 1000G phase 1 v pilot



0.72

Defining Sensitive noncoding Regions

Start **677** high-resolution non-coding categories; Rank & find those under strongest selection

Sub-categorization possible because of better statistics from 1000G phase 1 v pilot

0.68

0.64

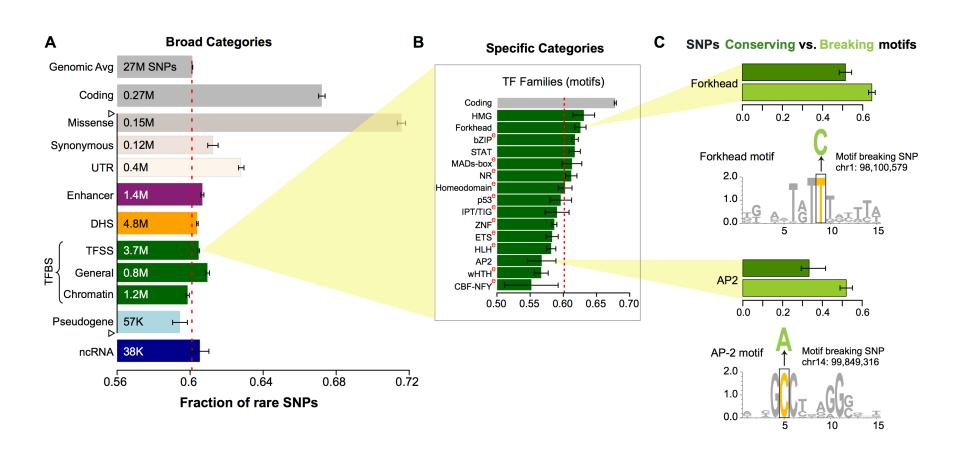
Fraction of rare SNPs

0.6

ncRNA 38K

0.56

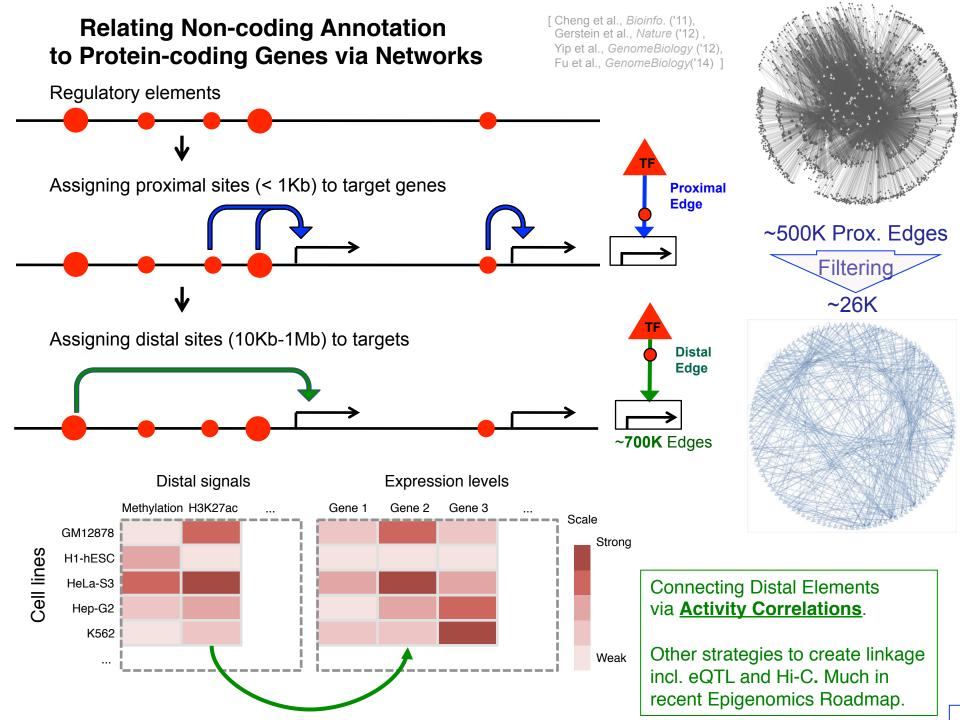
SNPs which break TF motifs are under stronger selection



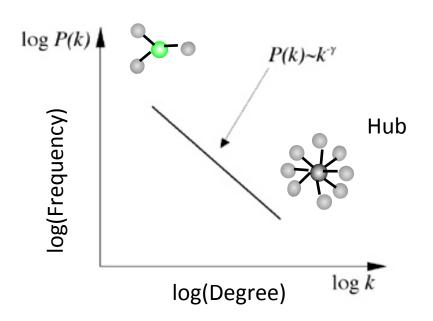
Analyzing Personal Genomes: Prioritizing High-impact Rare & Somatic Variants

- Introduction: the landscape of variants in personal genomes
- Characterizing Rare Variants in Coding Regions
 - Identifying with STRESS cryptic allosteric sites
 - · On surface & in interior bottlenecks
- Non-coding Variants #1
 - Annotating non-coding regions on <u>different scales</u> with MUSIC
 - Prioritizing rare variants with "<u>sensitive sites</u>" (human-conserved)
 - Prioritizing in terms of <u>network</u>
 connectivity (eg hubs)

- Non-coding Variants #2
 - Prioritizing using AlleleDB in terms of allelic elements
 - Having observed difference in molecular activity in many contexts
- Putting it together in workflows
 - Integrating evidence on noncoding variants with FunSeq
 - Systematically weighting all the features
 - suggesting non-coding drivers
 - Prioritzing rare germline variants
 - Using Larva to do <u>burden testing</u> on non-coding annotation
 - Need to correct for over-dispersion in bionomial
 - Parameterized according to replication timing



Power-law distribution




Hubs Under Constraint: A Finding from the Network Biology Community

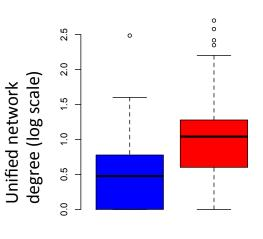
- High likelihood of positive selection
- Lower likelihood of positive selection
- Not under positive selection
- No data about positive selection

[Nielsen et al. *PLoS Biol.* (2005), HPRD, Kim et al. PNAS (2007)]

- More Connectivity, More Constraint: Genes & proteins that have a more central position in the network tend to evolve more slowly and are more likely to be essential.
- This phenomenon is observed in many organisms & different kinds of networks
 - yeast PPI Fraser et al ('02) Science,
 ('03) BMC Evo. Bio.
 - Ecoli PPI Butland et al ('04) Nature
 - Worm/fly PPI Hahn et al ('05) MBE
 - miRNA net Cheng et al ('09) BMC Genomics

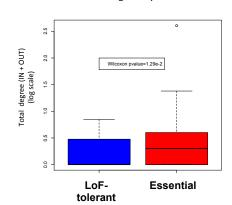


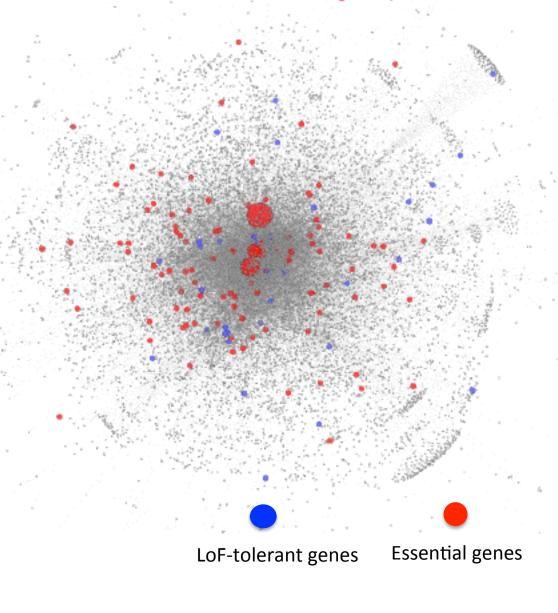
Regulatory Hubs are more Essential



LoFtolerant Essential

Proximal Regulatory Network





Size of nodes scaled by total degree

Analyzing Personal Genomes: Prioritizing High-impact Rare & Somatic Variants

- Introduction: the landscape of variants in personal genomes
- Characterizing Rare Variants in Coding Regions
 - Identifying with STRESS cryptic allosteric sites
 - · On surface & in interior bottlenecks
- Non-coding Variants #1
 - Annotating non-coding regions on <u>different scales</u> with MUSIC
 - Prioritizing rare variants with "<u>sensitive sites</u>" (human-conserved)
 - Prioritizing in terms of <u>network</u>
 connectivity (eg hubs)

- Non-coding Variants #2
 - Prioritizing using AlleleDB in terms of allelic elements
 - Having observed difference in molecular activity in many contexts
- Putting it together in workflows
 - Integrating evidence on noncoding variants with FunSeq
 - Systematically weighting all the features
 - suggesting non-coding drivers
 - Prioritzing rare germline variants
 - Using Larva to do <u>burden testing</u>
 on non-coding annotation
 - Need to correct for over-dispersion in bionomial
 - Parameterized according to replication timing

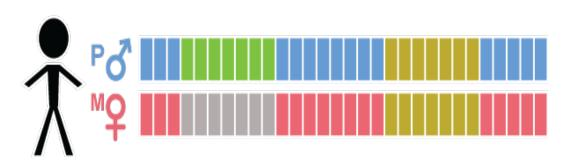
Diploid personal genome



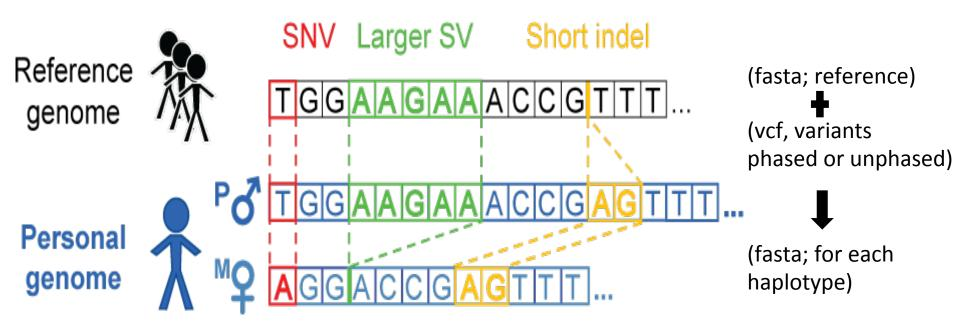




Diploid Personal genome

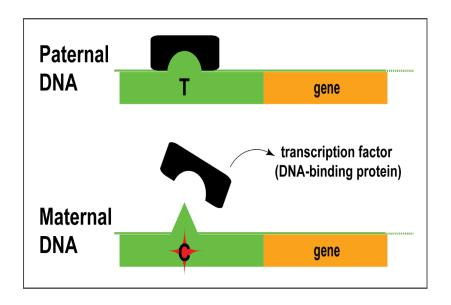


How to build a personal genome

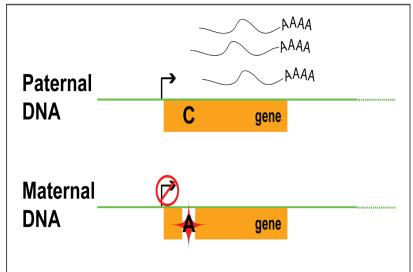


Lectures.GersteinLab.org

Allele-specific binding and expression



Genomic variants
affecting allele-specific behavior
e.g. allele-specific binding
(ASB)



e.g. allele-specific expression (ASE)

Inferring Allele Specific Binding/Expression using Sequence Reads

RNA/ChIP-Seq Reads ACTTTGATAGCGTCAATG CTTTGATAGCGTCAATGC ...AACGC... CTTTGATAGCGTCAACGC TF TTGACAGCGTCAATGCAC TGATAGCGTCAATGCACG ATAGCGTCAATGCACGTC TAGCGTCAATGCACGTCG CGTCAACGCACGTCGGGA GTCAATGCACGTCGAGAG ...AATGC... CAATGCACGTCGGGAGTT AATGCACGTCGGGAGTTG TGCACGTTGGGAGTTGGC Haplotypes with a **Heterozygous Polymorphism** $10 \times T$ 2 x C

Lectures. Gerstein Lab.

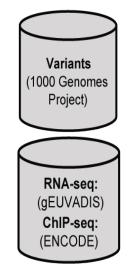
45

AlleleDB: Building 382 personal genomes to detect allele-specific variants on a large-scale

1. Build personal genomes

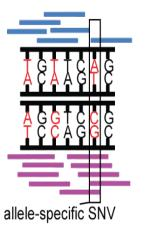


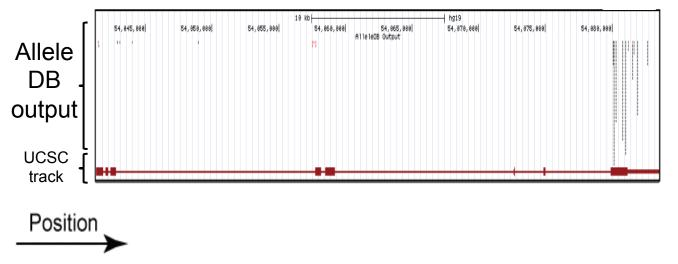
Align ChIP-seq & RNA-seq reads



3. Detect allele-specific variants via a series of filters and tests

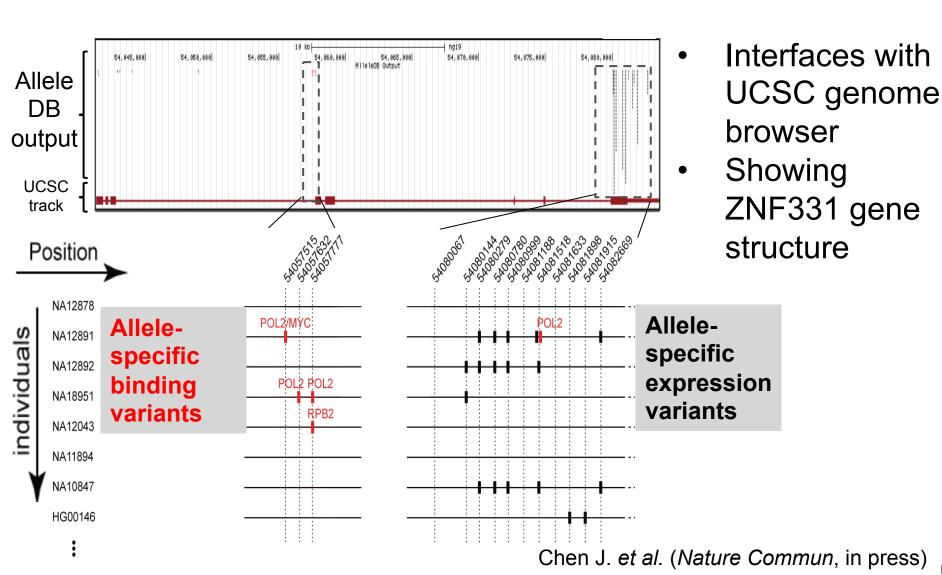
Many Technical Issues: Reference bias, Ambiguous mapping bias, Over-dispersed (non binomial null)





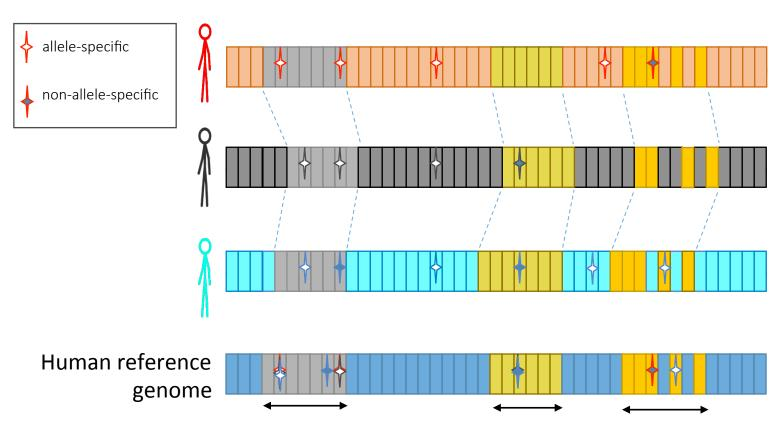
- Interfaces with UCSC genome browser
- Showing
 ZNF331 gene
 structure

AlleleDB: Annotating rare & common allele-specific variants over a population



Collecting ASE/ASB variants into allele-specific genomic regions

Does a particular genomic element have a higher tendency to be allele-specific? Fisher's exact test, for the **enrichment** of allele-specific variants in the element (with respect to non-allele-specific variants that could potentially be called as allelic)

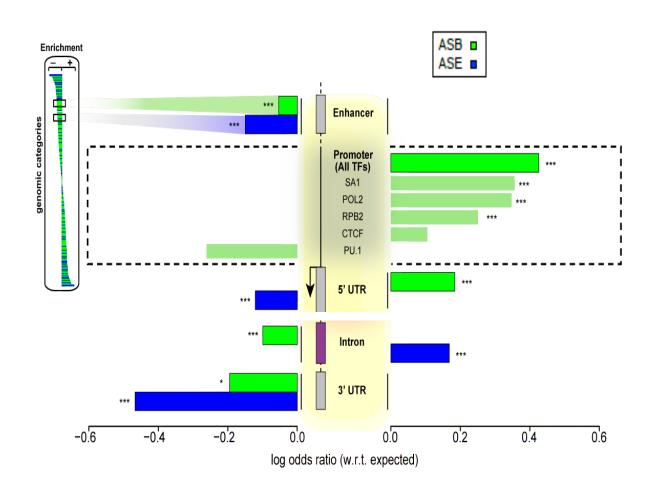


alleledb.gersteinlab.org

Chen J. et al. (Nature Commun, in press)

9 = Lectures.GersteinLab.org

Groups of elements that are enriched or depleted in allelic activity

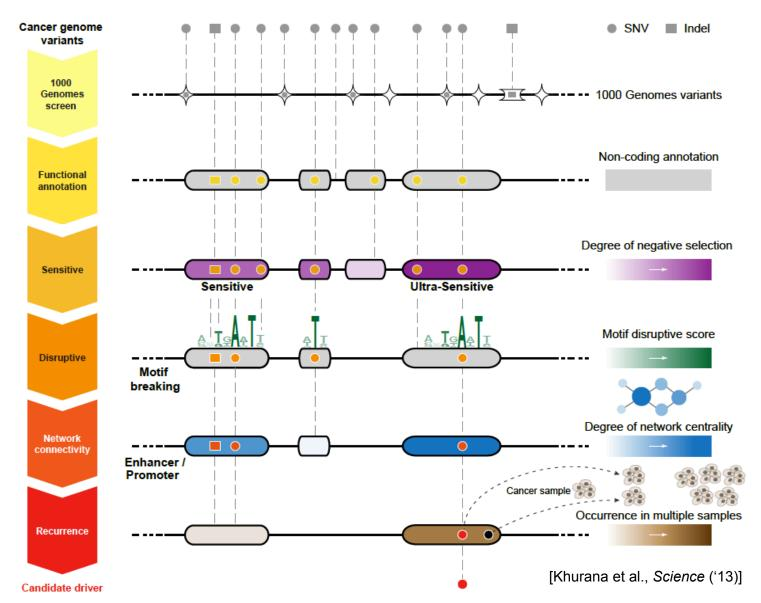


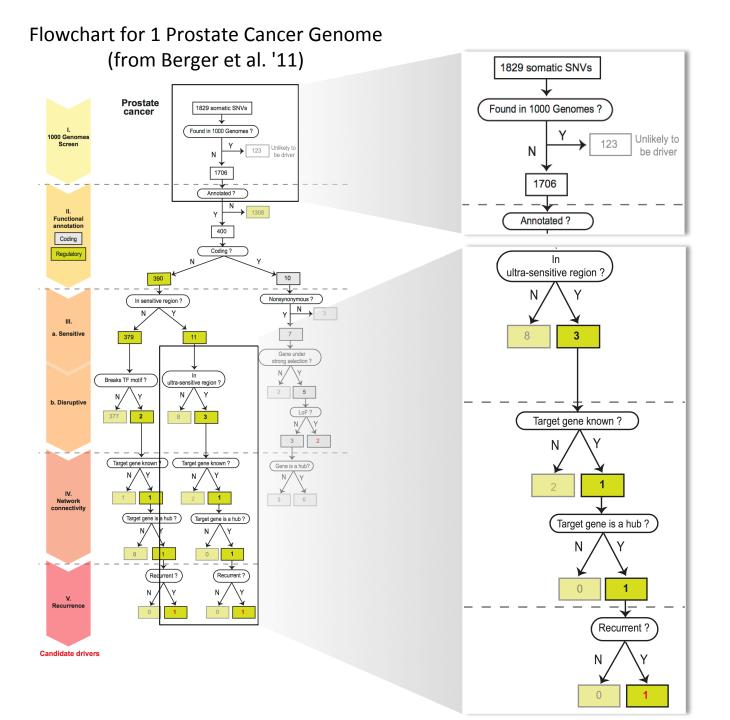
Analyzing Personal Genomes: Prioritizing High-impact Rare & Somatic Variants

- Introduction: the landscape of variants in personal genomes
- Characterizing Rare Variants in Coding Regions
 - Identifying with STRESS cryptic allosteric sites
 - · On surface & in interior bottlenecks
- Non-coding Variants #1
 - Annotating non-coding regions on <u>different scales</u> with MUSIC
 - Prioritizing rare variants with "<u>sensitive sites</u>" (human-conserved)
 - Prioritizing in terms of <u>network</u>
 connectivity (eg hubs)

- Non-coding Variants #2
 - Prioritizing using AlleleDB in terms of allelic elements
 - Having observed difference in molecular activity in many contexts
- Putting it together in workflows
 - Integrating evidence on noncoding variants with FunSeq
 - Systematically weighting all the features
 - suggesting non-coding drivers
 - Prioritzing rare germline variants
 - Using Larva to do <u>burden testing</u> on non-coding annotation
 - Need to correct for over-dispersion in bionomial
 - Parameterized according to replication timing

Identification of non-coding candidate drivers amongst somatic variants: Scheme







FunSeq2 - A flexible framework to prioritize regulatory mutations from cancer genome sequencing

Analysis

Results

Downloads

Documentation

FAQ

Overview

This tool is specialized to prioritize somatic variants from cancer whole genome sequencing. It contains two components: 1) building data context from various resources; 2) variants prioritization. We provided downloadable scripts for users to customize the data context (found under 'Downloads'). The variants prioritization step is downloadable, and also implemented as web server (Right Panel), with pre-processed data context.

Instructions

- ♣ Input File BED or VCF formatted. Click "green" button to add multiple files. With multiple files, the tool will do recurrent analysis. (Note: for BED format, user can put variants from multiple genomes in one file, see Sample input file.)
- Recurrence DB User can choose particular cancer type from the database. The DB will continue be updated with newly available WGS data.
- ♣ Gene List Option to analyze variants associated with particular set of genes. Note: Please use Gene Symbols, one row per gene.
- ♣ Differential Gene Expression Analysis Option to detect differentially expressed genes in RNA-Seq data. Two files needed: expression file & class label file. Please refer to Expression input files for instructions to prepare those files.

Note: In addition to on-site calculation, we also provide scores for all possible noncoding SNVs of GRCh37/hg19 under 'Downloads' (without annotation and recurrence analysis).

Input File: (only for hg19 SNVs)

Choose File No file chosen

BED or VCF files as input. Sample input file

Output Format:

MAF:

0

Minor allele frequency threshold to filter polymorphisms from 1KG (value 0~1)

Cancer Type from Recurrence DB: Summary table

All Cancer Types

Add a gene list (Optional)

Add differential gene expression analysis (Optional)

Upload

User Variants

FunSeq.gersteinlab.org

Site integrates user variants with large-scale context

Data Context

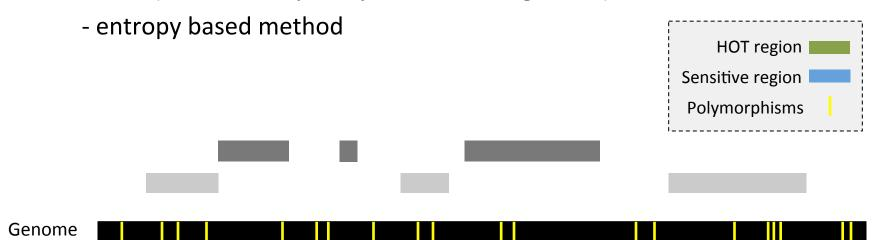
Variant Prioritization

Weighted scoring scheme

Highlighting variants

Variant Reports

- Feature weight
 - Weighted with mutation patterns in natural polymorphisms (features frequently observed weight less)



- Weighted with mutation patterns in natural polymorphisms (features frequently observed weight less)
- entropy based method

HOT region

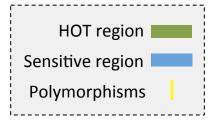
Sensitive region

Polymorphisms

Genome

$$p = \frac{3}{20}$$

- Weighted with mutation patterns in natural polymorphisms (features frequently observed weight less)
- entropy based method



Genome

$$p = \frac{3}{20}$$

Feature weight: $w_d = 1 + p_d log_2 p_d + (1 - p_d) log_2 (1 - p_d)$

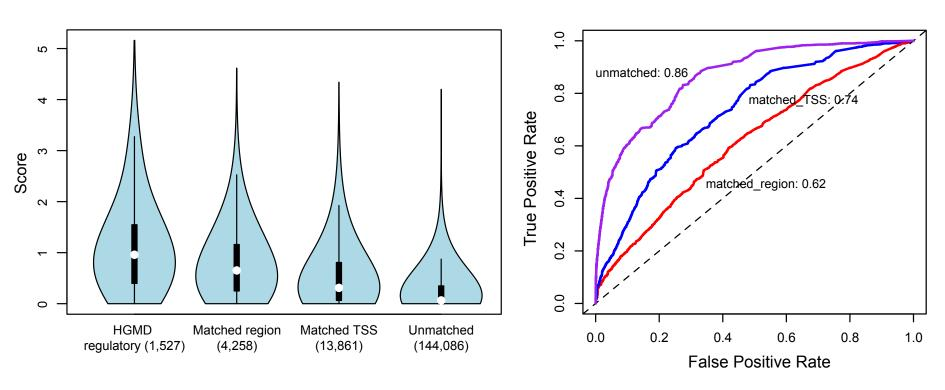
$$p \uparrow w_d$$

 $p
ightharpoonup w_d$ p = probability of the feature overlapping natural polymorphisms

For a variant: $Score = \sum w_d$ of observed features

- Loctures Coretain ab or

Germline pathogenic variants show higher core scores than controls



3 controls with natural polymorphisms (allele frequency >= 1%)

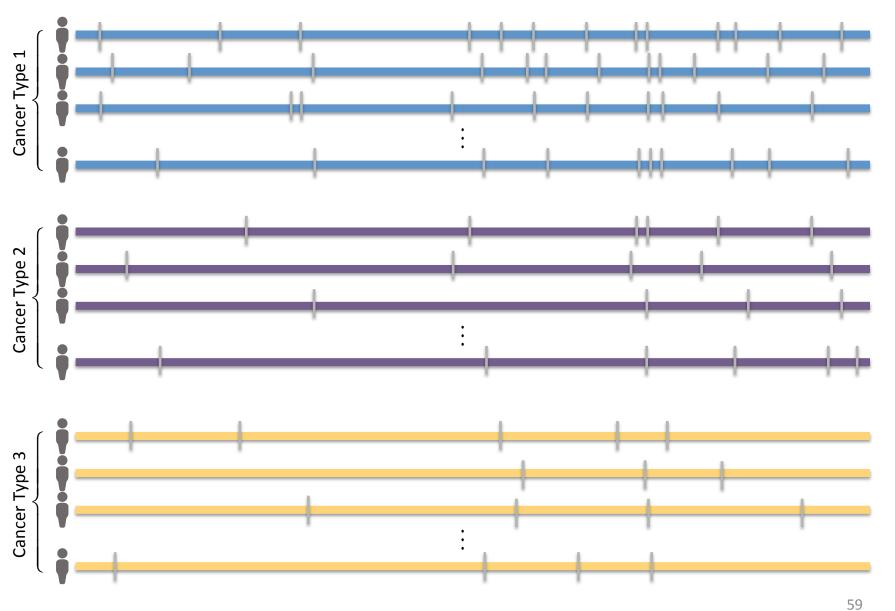
- 1. Matched region: 1kb around HGMD variants
- Matched TSS: matched for distance to TSS
- 3. Unmatched: randomly selected

Analyzing Personal Genomes: Prioritizing High-impact Rare & Somatic Variants

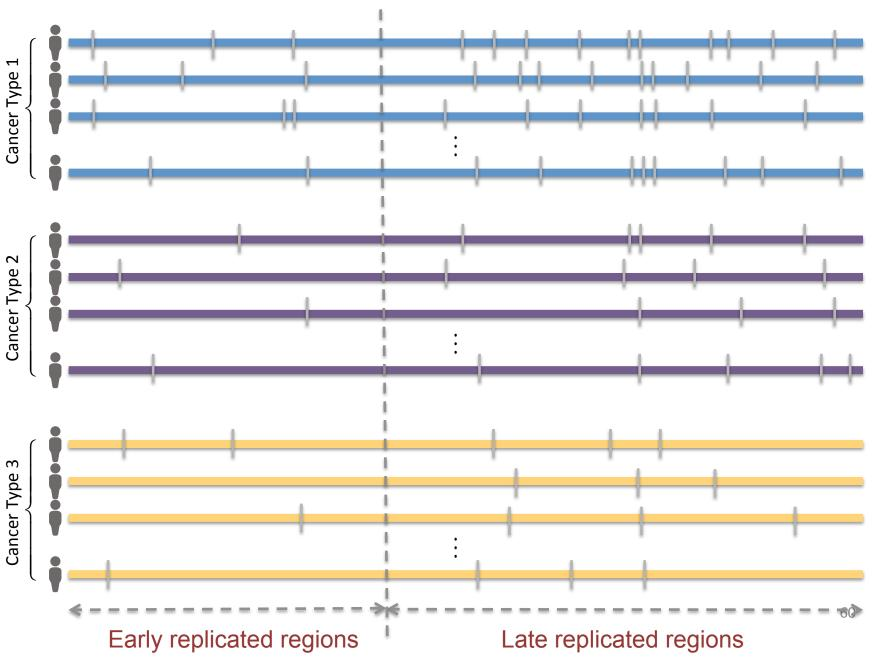
- Introduction: the landscape of variants in personal genomes
- Characterizing Rare Variants in Coding Regions
 - Identifying with STRESS cryptic allosteric sites
 - · On surface & in interior bottlenecks
- Non-coding Variants #1
 - Annotating non-coding regions on <u>different scales</u> with MUSIC
 - Prioritizing rare variants with "<u>sensitive sites</u>" (human-conserved)
 - Prioritizing in terms of <u>network</u>
 connectivity (eg hubs)

- Non-coding Variants #2
 - Prioritizing using AlleleDB in terms of allelic elements
 - Having observed difference in molecular activity in many contexts
- Putting it together in workflows
 - Integrating evidence on noncoding variants with FunSeq
 - Systematically weighting all the features
 - suggesting non-coding drivers
 - Prioritzing rare germline variants
 - Using Larva to do <u>burden testing</u> on non-coding annotation
 - Need to correct for over-dispersion in bionomial
 - Parameterized according to replication timing

Mutation recurrence



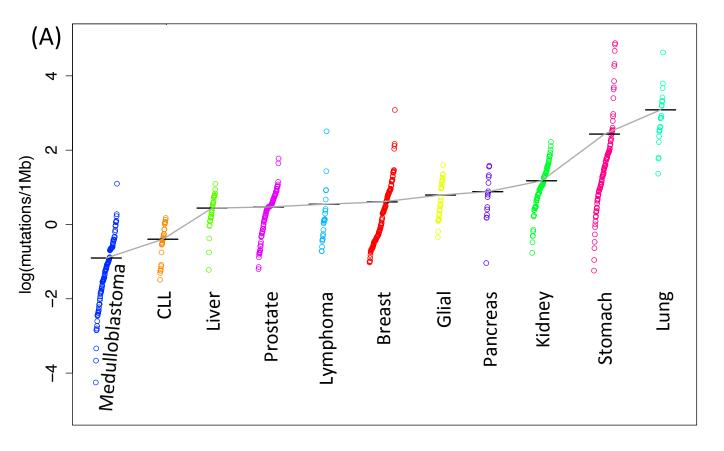
Mutation recurrence

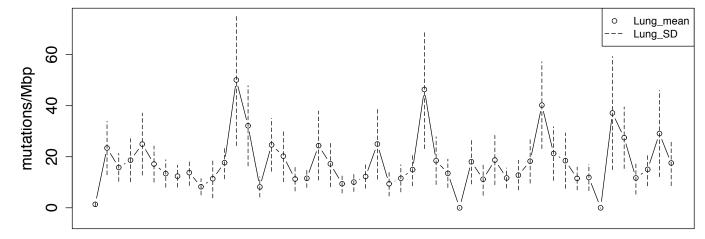


Lectures. Gersteinlab.org

Lectures. Gersteinlab.org

Cancer
Somatic
Mutational
Heterogeneity,
across cancer
types, samples
& regions





1 Mbp genome regions (locations chosen at random)

Cancer Somatic Mutation Modeling

- 3 models to evaluate the significance of mutation burden
- Suppose there are k genome elements. For element i, define:
 - n_i: total number of nucleotides
 - x_i: the number of mutations within the element
 - p: the mutation rate
 - R: the replication timing bin of the element

Model 1: Constant Background Mutation Rate (Model from Previous Work)

 $\mathbf{x_i}: Binomial(\mathbf{n_i}, \mathbf{p})$

Model 2: Varying Mutation Rate

 $\mathbf{x_i}|\mathbf{p_i}:Binomial(\mathbf{n_i},\mathbf{p_i})$

 $\mathbf{p_i}: Beta(\mu, \sigma)$

Model 3: Varying Mutation Rate with Replication Timing Correction

 $\mathbf{x_i}|\mathbf{p_i}:Binomial(\mathbf{n_i},\mathbf{p_i})$

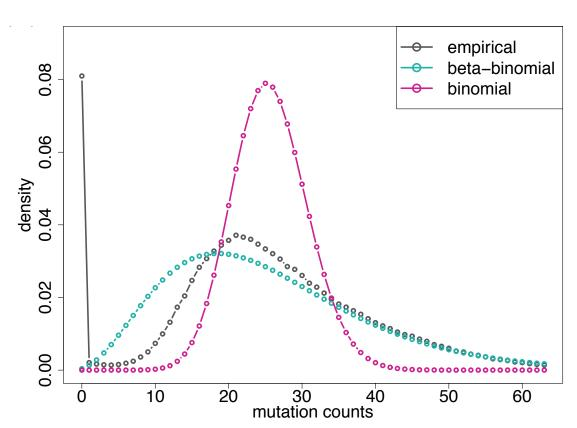
 $\mathbf{p_i}: Beta(\mu|\mathbf{R}, \sigma|\mathbf{R})$

 $\mu|\mathbf{R},\sigma|\mathbf{R}$: constant within the same **R** bin

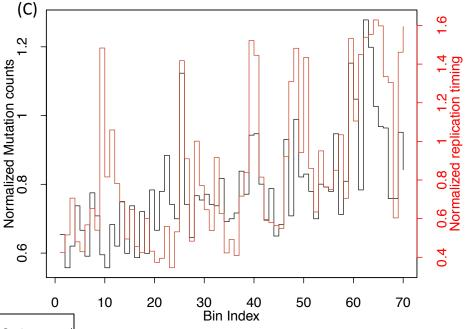
[Lochovsky et al. NAR ('15)]

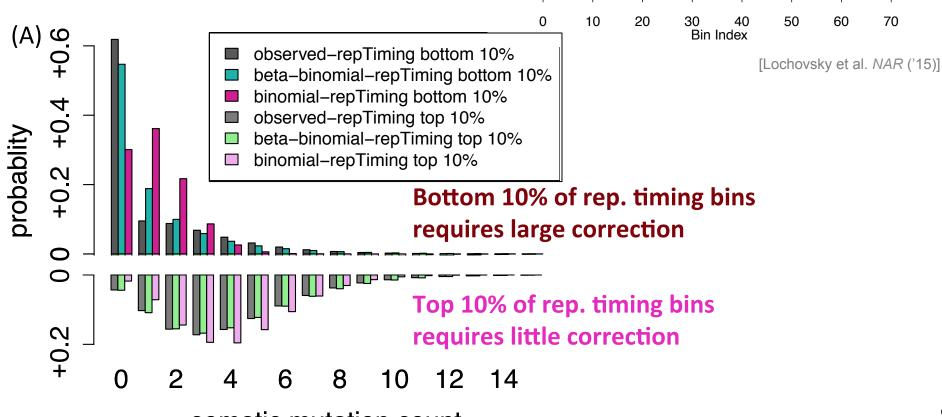
LARVA Model Comparison

- Comparison of mutation count frequency implied by the binomial model (model 1) and the beta-binomial model (model 2) relative to the empirical distribution
- The beta-binomial distribution is significantly better, especially for accurately modeling the over-dispersion of the empirical distribution



Adding DNA replication timing correction further improves the beta-binomial model



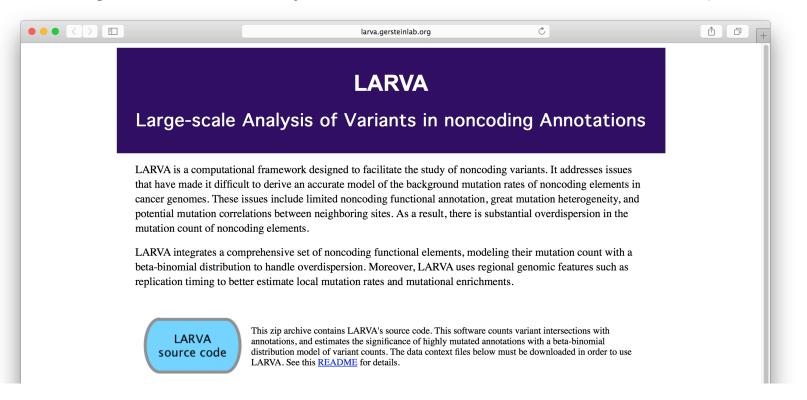


somatic mutation count

· Lectures.GersteinLab.org

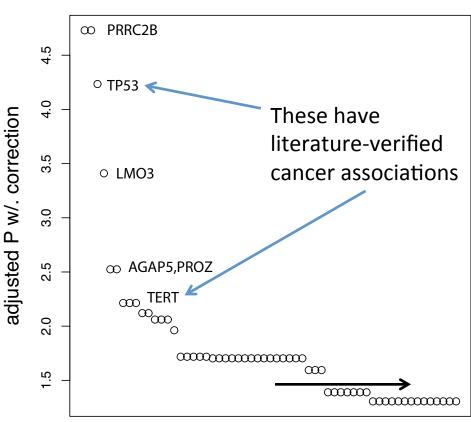
LARVA Implementation

- http://larva.gersteinlab.org/
- Freely downloadable C++ program
 - Verified compilation and correct execution on Linux
- A Docker image is also available to download
 - Runs on any operating system supported by Docker
- Running time on transcription factor binding sites (a worst case input size) is ~80 min
 - Running time scales linearly with the number of annotations in the input

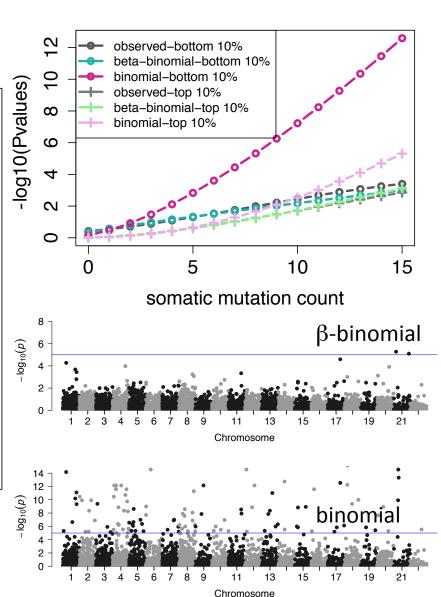


LARVA Results

TSS LARVA results



noncoding annotation p-values in sorted order



Analyzing Personal Genomes: Prioritizing High-impact Rare & Somatic Variants

- Introduction: the landscape of variants in personal genomes
- Characterizing Rare Variants in Coding Regions
 - Identifying with STRESS cryptic allosteric sites
 - · On surface & in interior bottlenecks
- Non-coding Variants #1
 - Annotating non-coding regions on <u>different scales</u> with MUSIC
 - Prioritizing rare variants with "<u>sensitive sites</u>" (human-conserved)
 - Prioritizing in terms of <u>network</u>
 connectivity (eg hubs)

- Non-coding Variants #2
 - Prioritizing using AlleleDB in terms of allelic elements
 - Having observed difference in molecular activity in many contexts
- Putting it together in workflows
 - Integrating evidence on noncoding variants with FunSeq
 - Systematically weighting all the features
 - suggesting non-coding drivers
 - Prioritzing rare germline variants
 - Using Larva to do <u>burden testing</u> on non-coding annotation
 - Need to correct for over-dispersion in bionomial
 - Parameterized according to replication timing

Analyzing Personal Genomes: Prioritizing High-impact Rare & Somatic Variants

- Introduction: the landscape of variants in personal genomes
- Characterizing Rare Variants in Coding Regions
 - Identifying with STRESS cryptic allosteric sites
 - · On surface & in interior bottlenecks
- Non-coding Variants #1
 - Annotating non-coding regions on <u>different scales</u> with MUSIC
 - Prioritizing rare variants with "sensitive sites" (human-conserved)
 - Prioritizing in terms of <u>network</u> connectivity (eg hubs)

- Non-coding Variants #2
 - Prioritizing using AlleleDB in terms of <u>allelic elements</u>
 - Having observed difference in molecular activity in many contexts
- Putting it together in workflows
 - Integrating evidence on noncoding variants with FunSeq
 - Systematically weighting all the features
 - suggesting non-coding drivers
 - Prioritzing rare germline variants
 - Using Larva to do <u>burden testing</u> on non-coding annotation
 - Need to correct for over-dispersion in bionomial
 - Parameterized according to replication timing

AlleleDB.gersteinlab.org J Chen, J Rozowsky, TR Galeev, A Harmanci, R Kitchen, J Bedford, A Abyzov, Y Kong, L Regan

CostSeq2

P Muir, S Li, S Lou, D Wang, DJ Spakowicz, L Salichos, J Zhang, F Isaacs, J Rozowsky

FunSeq.gersteinlab.org

FunSeq2.gersteinlab.org Y Fu, E Khurana, Z Liu, S Lou, J Bedford, XJ Mu, KY Yip, V Colonna, XJ Mu, ..., 1000 Genomes

Project Consortium, et al

LARVA.gersteinlab.org
L Lochovsky,
J Zhang, Y Fu,
E Khurana

MUSIC.gersteinlab.org
A Harmanci,
J Rozowsky

archive.gersteinlab.org/proj/
netsnp
E Khurana, Y Fu,
J Chen

STRESS.molmovdb.org
D Clarke, A Sethi, S Li,
S Kumar, R W.F. Chang,
J Chen

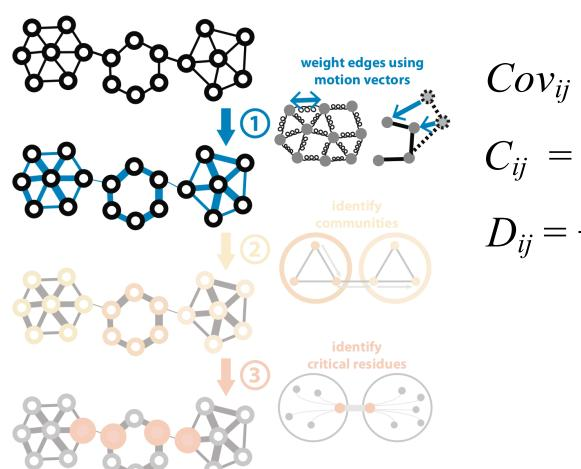


Acknowledgments

Extra



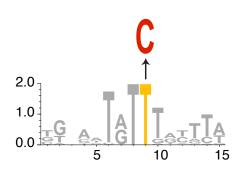
Predicting Allosterically-Important Residues within the Interior

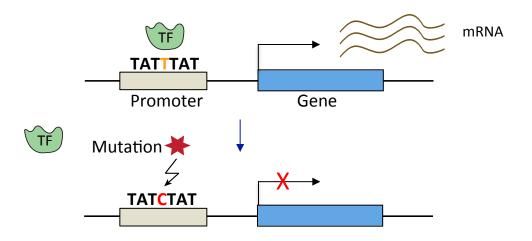


$$Cov_{ij} = \langle \mathbf{r}_{i} \cdot \mathbf{r}_{j} \rangle$$
 $C_{ij} = Cov_{ij} / \sqrt{\langle \mathbf{r}_{i}^{2} \rangle \langle \mathbf{r}_{j}^{2} \rangle}$
 $D_{ij} = -\log(|C_{ij}|)$

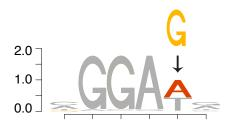
Loss- and gain- of motif mutations

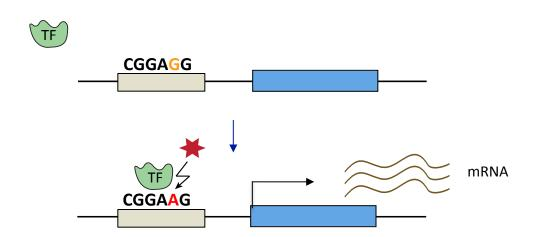
Loss-of-motif



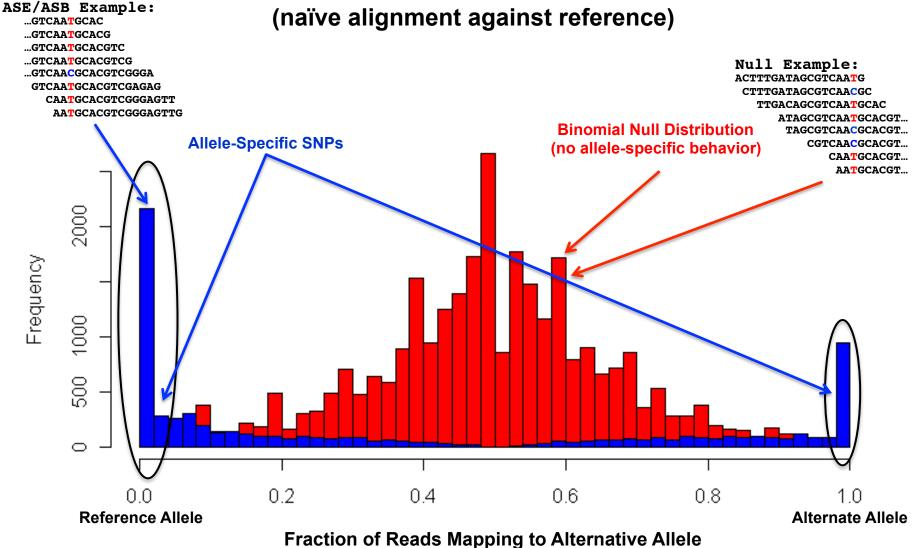


Gain-of-motif

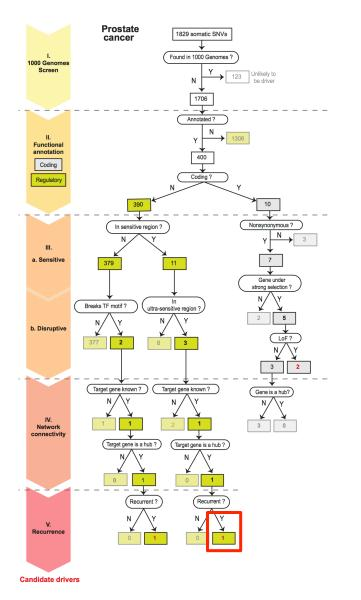




Many Technical Issues in Determining ASE/ASB: Reference Bias (naïve alignment against reference)




Identification of non-coding candidate drivers amongst somatic variants: Examples

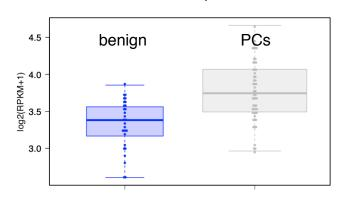


Validation of a candidate driver identified in prostate cancer sample in *WDR74* gene promoter

Sanger sequencing in 19 additional samples confirms the recurrence



■ WDR74 shows increased expression in tumor samples



Lectures.GersteinLab.org

Info about content in this slide pack

- General PERMISSIONS
 - This Presentation is copyright Mark Gerstein,
 Yale University, 2015.
 - Please read permissions statement at www.gersteinlab.org/misc/permissions.html
 - Feel free to use slides & images in the talk with PROPER acknowledgement (via citation to relevant papers or link to gersteinlab.org).
 - Paper references in the talk were mostly from Papers.GersteinLab.org.
- PHOTOS & IMAGES. For thoughts on the source and permissions of many of the photos and clipped images in this presentation see http://streams.gerstein.info.
 - In particular, many of the images have particular EXIF tags, such as kwpotppt, that can be easily queried from flickr, viz: http://www.flickr.com/photos/mbgmbg/tags/kwpotppt