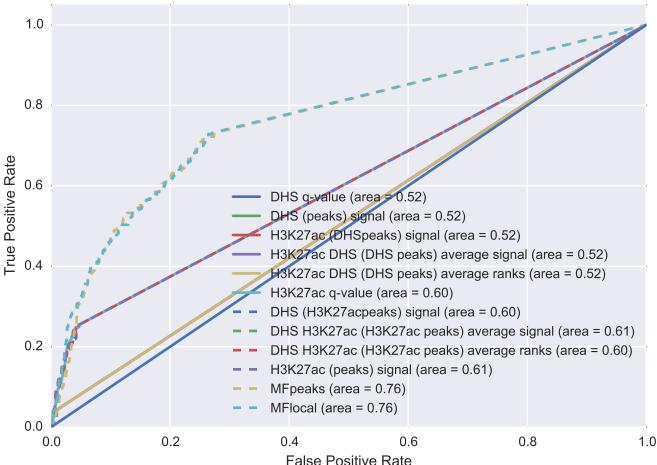
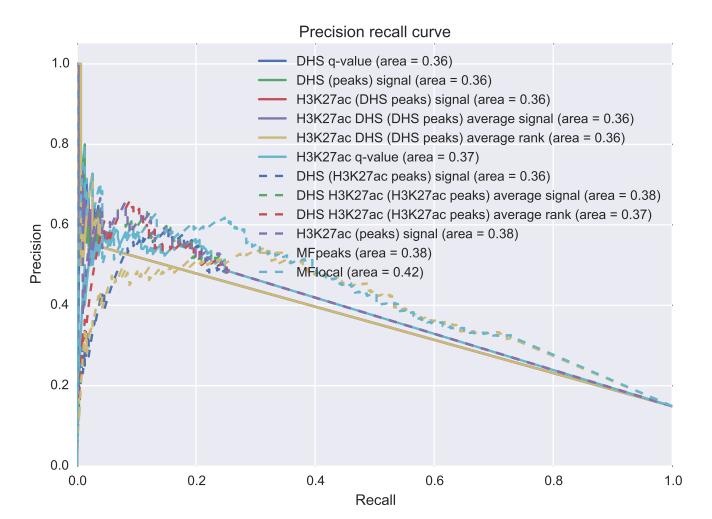
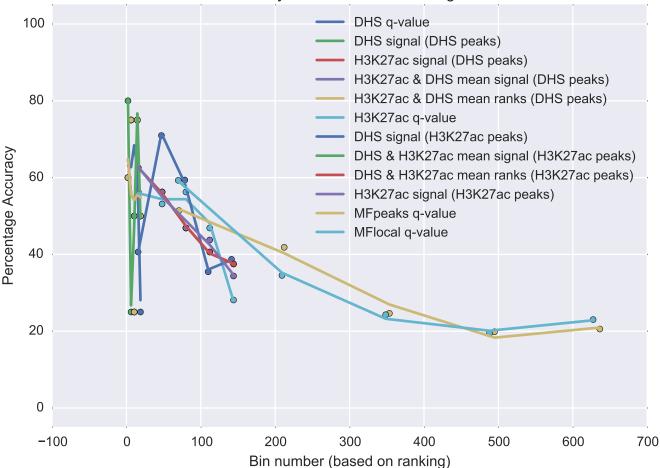
**ROC Plot** 







## Accuracy as a function of ranking bin

## Accuracy as a function of ranking bin 100 DHS q-value DHS signal (H3K27ac peaks) DHS signal (DHS peaks) DHS & H3K27ac mean signal (H3K27ac peaks) H3K27ac signal (DHS peaks) DHS & H3K27ac mean rank (H3K27ac peaks) H3K27ac & DHS mean signal (DHS peaks) H3K27ac signal (H3K27ac peaks) 80 H3K27ac & DHS mean rank (DHS peaks) MFpeaks q-value H3K27ac q-value MFlocal q-value Percentage Accuracy 60 40 20 0 2 3 4 5

Bin number (based on ranking)